STATSGURU: Taking stock of key numbers for India and China

MUCH HAS been made of the fact that. as shown in Table 1. India has overtaken China in terms of growth in gross domestic product, or GDP.

absolute value of income remains stark, as Table 2 shows. While Table 3 shows that more of Indian GDP is spent on final consumption, reflecting different national priorities, catching

However, the difference between the two countries in growth than India's Chinese consistently live a decade longer, too, However,

up with China on most other indices remains a distant dream. As Table 4 shows. China's trade dwarfs India's. And. as Table 5 shows, its exports have shown less volatile, more sustained As for social indicators. Table 6 reveals how far ahead of

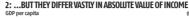
India in child mortality China is: and Table 7 shows how the

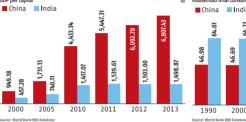
sentiment in the two economies is worth considering too. As Table 8 shows, manufacturing PMI in India has edged up to compete with China

Meanwhile, the Sensex has outperformed the Shanghai index, which, seems to determinedly have wanted to catch up over the past few months.

1: INDIA HAS BEATEN CHINA IN TERMS OF GDP GROWTH... Quarterly real GDP growth (Base year 2011-12)

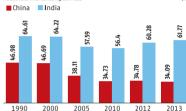






Source: World Bank WDI Databas

3: BULK OF INDIA'S GDP SPENT ON FINAL CONSUMPTION Household final consumption rate



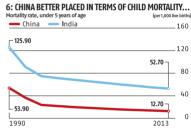
4: CHINA'S TRADE DWARFS INDIA'S...

Sources: Bloomberg & Central Statistics Office

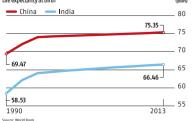


5: ...AND ITS EXPORTS HAVE SHOWN SUSTAINED GROWTH Export and import growth






7: ...AND THE CHINESE LIVE A DECADE LONGER AS WELL Life expectancy at birth



8: INDIA'S MANUFACTURING PMI NUMBERS HAVE EDGED UP... HSBC PMI (Index*)



9: ...AND SENSEX HAS OUTPERFORMED SHANGHAI INDEX



StatsGuru is a weekly feature. Every Monday, Business Standard guides you through the numbers you need to know to make sense of the headlines

Compiled by BS Research Bureau

120

80

40